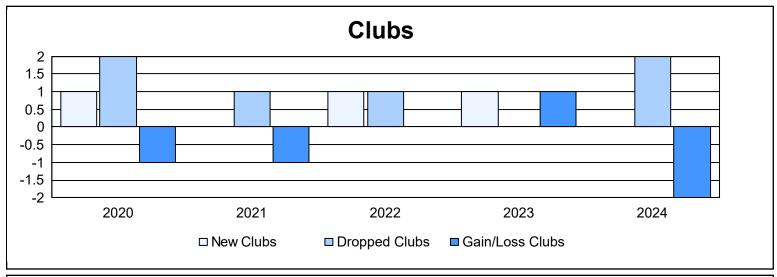
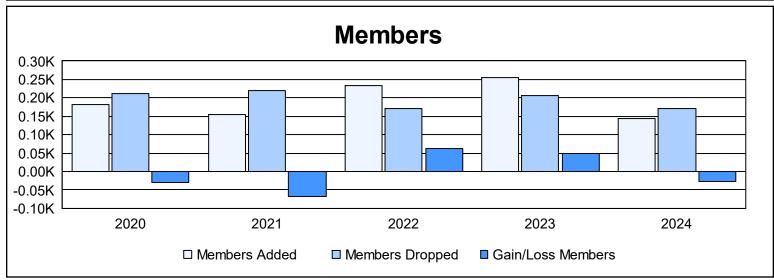
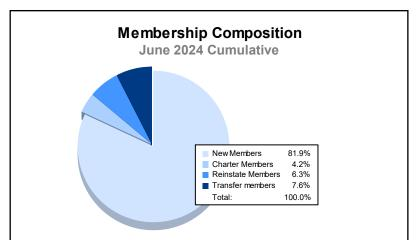
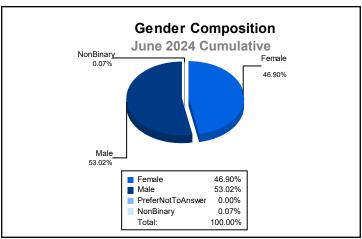
District 4 C5 As of June 2024 Cumulative

Year	New Clubs	Dropped Clubs	Gain/ Loss Clubs	New Members	Charter Members	Reinstate Members	Transfer Members	Total Member Added	Total Members Dropped	Gain/ Loss Members
2019-2020	1	2	-1	115	36	18	13	182	212	-30
2020-2021	0	1	-1	114	6	12	22	154	221	-67
2021-2022	1	1	0	174	32	6	21	233	170	63
2022-2023	1	0	1	107	130	13	5	255	205	50
2023-2024	0	2	-2	118	6	9	11	144	172	-28
Average	1	1	-1	126	42	12	14	194	196	-2









MBR0065 Page 2 of 2 9/11/2024 1:35:59PM